

## UNIVERSITY OF CAMBRIDGE INTERNATIONAL EXAMINATIONS International General Certificate of Secondary Education

CANDIDATE NAME			
CENTRE NUMBER		CANDIDATE NUMBER	

**BIOLOGY** 

0610/02

Paper 2 Core

May/June 2008

1 hour 15 minutes

Candidates answer on the Question Paper.

No Additional Materials are required.

## **READ THESE INSTRUCTIONS FIRST**

Write your Centre number, candidate number and name on all the work you hand in.

Write in dark blue or black pen.

You may use a pencil for any diagrams or graphs.

Do not use staples, paper clips, highlighters, glue or correction fluid.

Answer all questions.

At the end of the examination, fasten all your work securely together.

The number of marks is given in brackets [ ] at the end of each question or part question.

For Exam	iner's Use
1	
2	
3	
4	
5	
6	
7	
8	
9	
10	
11	
Total	

This document consists of 15 printed pages and 1 blank page.



1	Respiration is one of the characteristics of living things.						
	(a) List four other characteristics of living things <b>not</b> including respiration.						
	1						
	2						
	3						
4							[4]
	(b) Describe the	difference betw	veen <i>respirati</i>	on and breati	hing.		
							[2]
						[Tota	ıl: 6]
2	Choose words fr	om the list to co	mplete each	of the spaces	in the paragraph	١.	
	Each word may I	oe used once or	nly and some	words are no	ot used at all.		
	bright	dry	dull	heavy	large	light	
	sepals	small		nens	sticky	style	
	Sepais	Siliali	Star	iiciis	Sucky	Style	
Flowers of plants that rely on the wind to bring about pollination tend to have colour.							
Their pollen is normally and							
	In these flowers,	the	and th	е	both tend	to be long.	[6]
						[Tota	ıl: 6]

**3 (a)** Table 3.1 lists some of the food materials that need to be digested, the enzymes that carry out the digestion and the end products.

For Examiner's Use

Complete Table 3.1. [5]

Table 3.1

food material	digestive enzyme	end products of digestion	
starch		simple sugars	
		amino acids	
fat	lipase		

(b)	Amino acids and glucose are carried in the blood from the intestine to the liver.	
	Describe the processes that occur in the liver when there is an excess of th materials arriving in the blood.	ese
	amino acids	
	glucose	
		[4]
	lTota	l: 91

4 (a) (i) Name the two raw materials needed by plants for photosynthesis.

For
Examiner's
1100

1	••••
2	[2]

(ii) Name the gas produced by photosynthesis.

[1]

**(b)** Fig. 4.1 shows a leaf, with white and green regions, that is attached to a plant. The plant had been kept in the dark for 48 hours and then a lightproof, black paper cover was placed over part of the leaf.

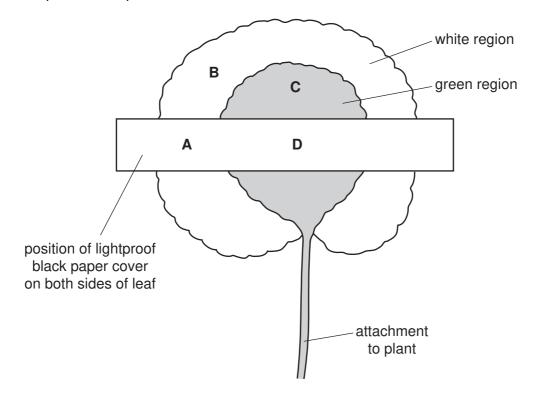


Fig. 4.1

The plant is left under a light for 24 hours. After this time the leaf is removed from the

For

Examiner's Use

[Total: 10]

plant and is tested for the presence of starch. (i) Which chemical reagent is used to show the presence of starch? [1] (ii) Record the colour you would see, if you had carried out this test, in each of the areas A, B, C, and D. area colour Α В C D [4] (iii) Explain the results for each of the following areas. area B .....

© UCLES 2008 0610/02/M/J/08 **[Turn over** 

**5** Fig. 5.1 shows a section through the heart.



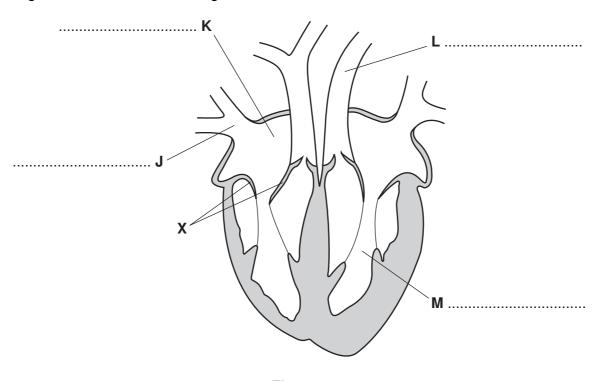


Fig. 5.1

- (a) On Fig. 5.1,
  - (i) label parts J, K, L and M, [4]
  - (ii) shade in the blood vessels that carry deoxygenated blood, [1]
  - (iii) draw a series of arrows to show the direction of blood flow through the heart from the lungs to the rest of the body. [1]

(b)	Describe the role of valve <b>X</b> .
	re

[Total: 8]

6 Fig. 6.1 shows the female reproductive system.

For Examiner's Use

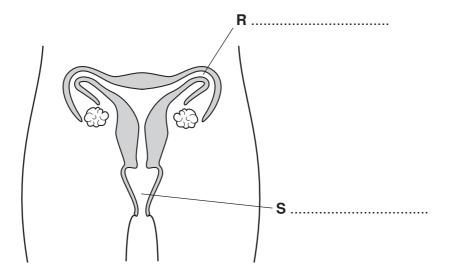


Fig. 6.1

1 ......

2

[Total: 8]

7 Fig. 7.1 shows a family tree for a condition known as nail-patella syndrome (NPS).

For Examiner's Use

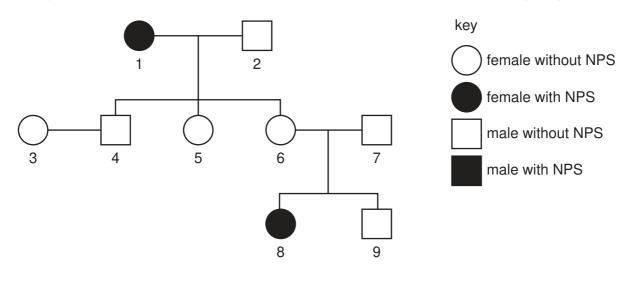


Fig. 7.1

(a)	(i)	State whether NPS is controlled by a dominant or a recessive allele.
	(ii)	Explain which evidence from the family tree confirms your answer to (i).
		[3]

(b)	Explain what the chances are for a third child of parents 6 and 7 having NPS.
	You may use a genetic diagram to help your explanation.
	[3]
	[Total: 6]

**8** Fig. 8.1 shows changes in the population of bacteria that take place in a river when untreated sewage is added to it.

For Examiner's Use

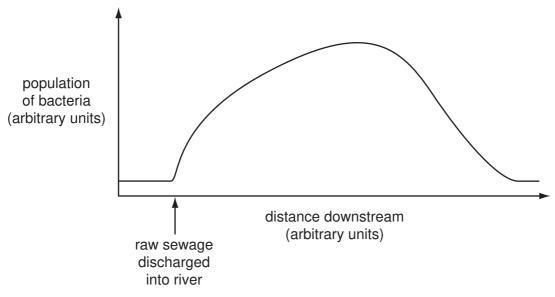


Fig. 8.1

(a)	Describe the changes in the population of bacteria that take place in this river.
	[2]
(b)	Suggest an explanation for these changes in the population of bacteria.
	[4]
	[Total: 6]

**9** Fig. 9.1 shows part of a food web for the South Atlantic Ocean.

For Examiner's Use

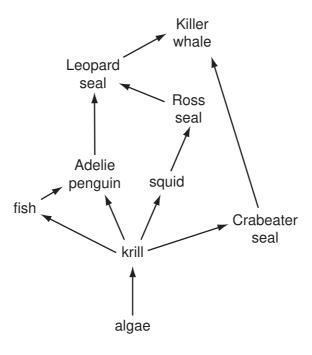


Fig. 9.1

(a)	<b>(</b> i)	Name the top carnivore in this food web.	
			[1]
	(ii)	Name a member of this food web that is both a secondary and a tertiary consume	∍r.
			[1]
(b)	Use	e the information from the food web to complete the food chain of five organisms.	
		algae $\rightarrow$ $\rightarrow$ $\rightarrow$ $\rightarrow$ $\rightarrow$ $\rightarrow$	[2]
(c)		he future the extraction of mineral resources in the Antarctic might occur on a largule. This could destroy the breeding grounds of the Ross seal.	ge
	(i)	State and explain what effects this might have on the population of Leopard seal.	
			••••
			[2]

(ii)	State and explain what effects this might have on the population of fish.
	[4]
	[Total: 10]

10	(a)	Define the term <i>homeostasis</i> .	For Examiner's Use
		[2]	
	(b)	It has been suggested by some scientists that the iris reflex is an example of homeostasis.	
		Describe this reflex and explain why it might be considered to be a homeostatic mechanism.	
		[2]	
		[3] [7] [7]	

**11** (a) Fig. 11.1 shows the urinary system and its blood supply.

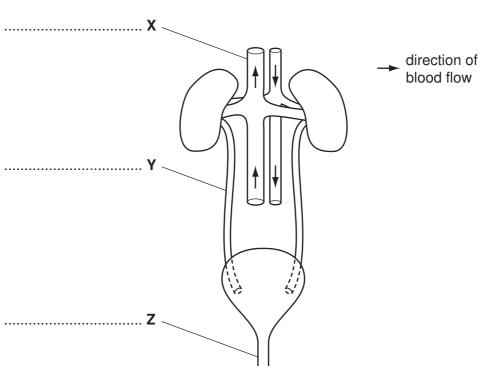


Fig. 11.1

On Fig. 11.1 label structures X, Y and Z.

[3]

For Examiner's Use

**(b)** Table 11.1 shows the relative quantities of several substances in the blood in the renal artery and renal vein.

**Table 11.1** 

substance	relative quantities in blood in renal artery (arbitrary units)	relative quantities in blood in renal vein (arbitrary units)
glucose	10.0	9.7
oxygen	100.0	35.0
sodium salts	32.0	29.0
urea	3.0	1.5
water	180.0	178.0

Explain what is happening in the kidney to bring about <b>three</b> of the differences between the blood in the renal artery and renal vein, shown in the table.	
	•
[3	1
	•

[Total: 6]

## **BLANK PAGE**

Permission to reproduce items where third-party owned material protected by copyright is included has been sought and cleared where possible. Every reasonable effort has been made by the publisher (UCLES) to trace copyright holders, but if any items requiring clearance have unwittingly been included, the publisher will be pleased to make amends at the earliest possible opportunity.

University of Cambridge International Examinations is part of the Cambridge Assessment Group. Cambridge Assessment is the brand name of University of Cambridge Local Examinations Syndicate (UCLES), which is itself a department of the University of Cambridge.